

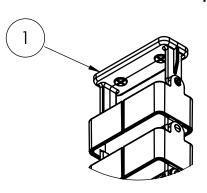
Trax Umbilical - cable tray to desk installation

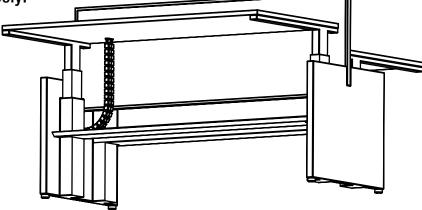
Screw fix mounting bracket 1

to the underside of the workstation.

Ensure this location is in-line with the cable tray below,

so the umbilical moves up and down freely.





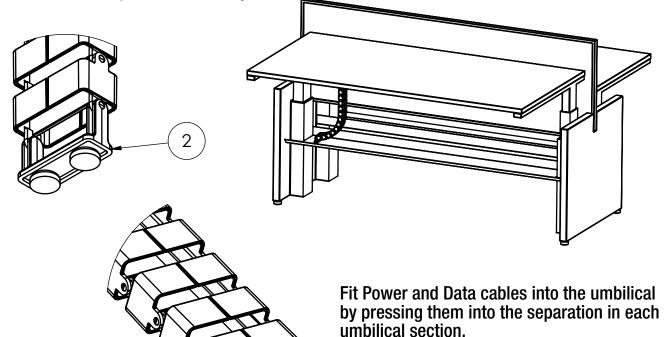
Screw fix mounting bracket 2

to the cable tray or attach to the cable tray

by fitting the magnets to the mounting bracket with the nuts provided

Ensure this location is in-line with the mounting bracket above,

so the umbilical moves up and down freely.



NOTE: MAGNETS WILL NOT SECURE TO ALUMINIUM SURFACES

Carefully check that umbilical is allowed

to move freely up and down.